

# WAVE-LINK WLS 2.4 GHZ WIRELESS AUDIO SYSTEM

Model: WAVE-LINK WLS User Manual





### Introduction

Installation of a subwoofer or second audio zone can be next to impossible in a finished home. Lack of access from below or above the room limits your ability to run the required cables from the A/V receiver to your subwoofer or speakers.

The Dayton Audio Wave-Link™ Wireless Audio System easily solves your wiring dilemma. Place your subwoofer in the position that provides optimal sound. Or, add a subwoofer to the rear of your listening space to spread out the low frequency effects of your favorite movies.

The stereo capability of the Dayton Audio Wave-Link Wireless Audio System extends the options and uses of your primary audio system. Use the Wave-Link to add speakers to your patio, around your pool, or anywhere you'd like to enjoy music. Connect the Wave-Link to your PC and stream music from an Internet source or your music library to your main audio system.

#### Connection

The Dayton Audio Wave-Link Wireless Audio System includes all of the accessories you need for monaural or stereo installations. The 3.5 mm to RCA cables are used for mono applications such as connecting a subwoofer. The 3.5 mm to dual RCA cables are used for stereo applications such as adding rear speakers to your system.

# System Includes

- 1 x Transmitter
- 1 x Receiver
- 2 x 3.5 mm to single RCA
- 2 x 3.5 mm to dual RCA
- 2 x 3.5 mm to 3.5 mm cables
- 2 x 5 VDC power adapter

# Operation

Select the cable needed for your application; single RCA for subwoofer / monaural, dual RCA for rear speakers / stereo, or dual 3.5 mm / stereo.

Connect your cable to the line output from your source device, and the 3.5 mm plug into the transmitter line input.

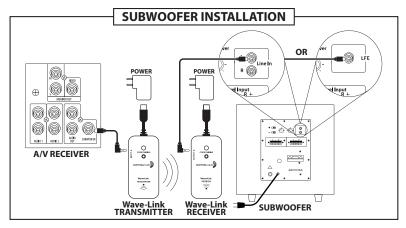
Connect your second cable to the line input of your subwoofer, powered speakers, or remote amplifier, and the 3.5 mm plug into the receiver line output.

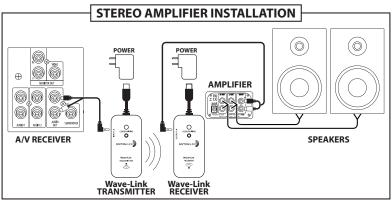
Connect a USB power adapter to both the transmitter and receiver. Plug the USB power adapters into a 120 VAC outlet.

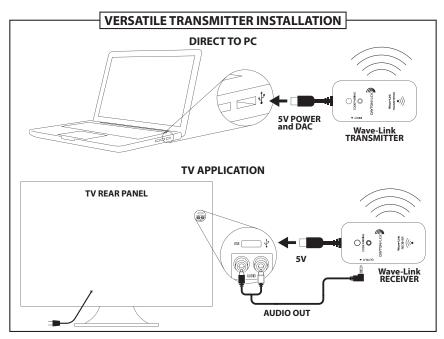
The transmitter and receiver are paired at the factory. If the two become un-paired, press the transmitter and receiver pair button simultaneously. When both units have a steady blue light, they are paired.

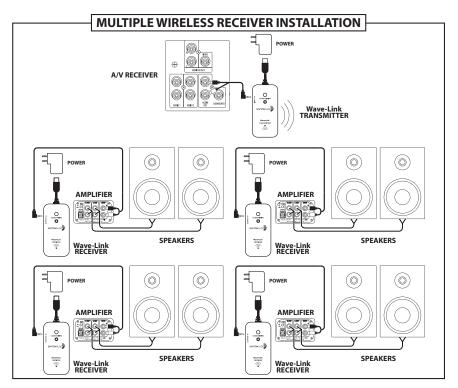
# **USB DAC Operation (source select)**

The transmitter is equiped with a DAC for transmitting digital media wirelessly to the receiver. Plug transmitter in to your PC/Laptop (Mac or Windows) and press the pair button once to switch from Analog input to the DAC mode. Press the pair button again to switch from DAC to Analog input.









#### TRANSMITTER SPECIFICATIONS

ITTANSMITTE	I SELCII I	CATIONS	
Parameter	Min	Тур	Max
Supply Voltage (+3.3V)		5.0 Volt	5.5 Volt
Operation Current (VBUS=VBAT=3.8V)	45 mA	50 mA	55 mA
A/D Resolution		10 Bits	
3d B Voice BW	60 Hz		6500 Hz
Audio THD + N (0dB @ 1 Khz )		0.1%	0.5%
Audio output SNR	55 dB	62 dB	
Audio Resolution		16 Bit	
Audio Sample Rate		48 KHz	
Audio Latency		32 mS	
Audio data compression		Yes	
Audio Channels		1	
L/R Channels Separation	55 dB	62 dB	
Audio output Band (with 32 ohm Loading)	20 Hz		22000 Hz
Audio output Range			1400mV (p-p)
Operating Frequency	2403 MHz		2479 MHz
RF channels		77	
RX Sensitivity		-85 dBm	
Channel spacing		1 MHz	
Air Data Rate		2 Mbps	
Modulation		GFSK	
Radiated Power			+3 dBm
Operation Range		20 Meters / light of sight	

RECEIVER SPECIFICATIONS				
Parameter	Min	Тур	Max	
Supply Voltage (VBUS)	3.5 Volt	5.0 Volt	5.5 Volt	
Operation Current (VBUS=VBAT=3.8V)	45 mA	50 mA	55 mA	
Audio Sample Rate		48 KHz		
Audio Channels		2		
Audio Input Type (1)		Analog		
Audio Input Type (2)		USB2.0 (Full Speed) Isochronous mode		
Audio Input Dynamic Range			1400 mV (p-p)	
Audio Frequency Response (-3d B)	20 Hz		22000 Hz	
Operating Frequency	2403 MHz		2479 MHz	
RF-channels		77		
Channel spacing		1 MHz		
Air Data Rate		2 Mbps		
Modulation		GFSK		
Radiated Power			+3 dBm	
Operation Range		20 Meters / light of sight		

## 5-Year Warranty

See daytonaudio.com for details



daytonaudio.com

tel + 937.743.8248 info@daytonaudio.com USA

705 Pleasant Valley Dr. Springboro, OH 45066



Dayton Audio® Last Revised: 7/17/2017